



QuietDrive Pro

Re-order code: MR655EVO





DOOR TYPES: residential rolling garage doors DOOR SIZE: up to 16.5m²

Key Benefits



Compliant to Australian and New Zealand Standard AS/NZS 60335-2-95



Security+2.0

Transmitters communicate on multiple frequencies with encrypted rolling code. This ensures the strongest frequency is selected every time, virtually eliminating interference while providing the highest level of security.



Up to 75% less energy*

Advanced technology uses less than 1 watt of power whilst in standby mode, meeting the world's toughest energy standards.



Quiet and Powerful Motor

The powerful and fast DC motor is quiet and built to last with the strength to open any branded domestic door.



Improved Transmitter Range

Tested against other products, these transmitters have up to 18% better range which means you can start opening your garage door sooner.



Soft Start / Stop Function

Designed to ensure smooth and quiet door operation.



5 Year Warranty

Backed by a 5 year / 10,000 cycle warranty** we stand behind our products with an after sales support team that we believe are the best in the industry.

Standard Merlin Safety Features



Premium Automatic Safety Reverse

With its automatic safety function your garage door will stop and reverse automatically if obstructed going down or stop going up.



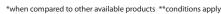
Automatic Force Sensing

Equipped with automatic force sensing, with each operation the garage door opener monitors and adjusts the force needed to open your garage door.



Manual Release

In case of power failure you can simply activate the manual release to open your garage door.





Kit Contents

1 x Powerhead



2 x Premium+ remote controls E960M



Two channel wireless wall button F138M




Weight bar

SPECIFICATIONS

- 24V DC motor with thermal overload protection
- Input voltage: 240V AC
- Rated door area up to 16.5m²
- Drum rotations: 4.5
- · Max door weight: up to 100kg
- Max peak pulling force: 500 N
- Minimum side room 45mm
- 433.30, 434.54, 433.92 MHz AM radio with Security+2.0 encrypted rolling code technology.
- Up to 64 memory registers
- Garage illumination: New LED lighting
- Noise rating 1M:57DB


QuietDrive Pro





Door height: 4.5m, 3.0m Door width: 3.6m, 5.4m Single dwelling, max door weight: up to 100kg

TYPICAL INSTALLATION



95 mm

Minimum distance from edge of curtain to edge of door bracket 45 mm

DOOR SPECIFICATIONS

Maximum lifting under spring tension = 20kg Suitable for steel spring balanced doors

DOOR OPENING AND CLOSING TIMES

13 seconds

13 seconds

(based on a 2.3m high door)

OPTIONAL ACCESSORIES



Wall or visor mounted three channel transmitter E943M



Wall or visor mounted single channel transmitter E940M



3 channel mini transmitter E945M



Wireless keypad E840M





Protector system safety beam sensors 774ANZ

CHAMBERLAIN

The World's Largest Manufacturer of Garage Door Openers

Australia Phone: 1800 638 234 **Fax:** 1800 888 121 **Web:** gomerlin.com.au **New Zealand Phone:** 0800 653 667 **Fax:** 0800 653 663 **Web:** gomerlin.co.nz

™ Trademark of The Chamberlain Group, Inc. ® Registered Trademark of the Chamberlain Group, Inc. © 2017 The Chamberlain Group, Inc.